



GLDW PATH

Office:

1260 N. Fitzgerald Ave. Unit 206 Rialto, CA 92376

Yard:

1345 N. Fitzgerald Ave. Rialto, CA 92376


Headquarters:

1060 W. Huron St. Waterford, MI 48328

833-456-7284 glowpathtechnology.com



2023 PRODUCT DATA



Glow Path Pavers™, the only patented, self-illuminating brick pavers, are now in production.

Glow Path Pavers are

manufactured to meet and exceed North American standards as set by both ASTM International and the CSA Group.

These unique pavers are produced using the finest, cutting-edge materials in facilities throughout North America. They feature consistent color, well-dispersed Glow Stone placement, and a range of paver sizes. Our exceptional attention to detail and the quality construction of our pavers delivers unwavering performance and a consistently superior appearance.

Glow Path Pavers truly are a reflection of all of our years of industry experience and our knowledge of hardscape products.





Our patented manufacturing methods embed the Glow Stone aggregate deep into the paver surface, ensuring a permanent bond that can't be dislodged by surface traffic or freezethaw cycles.

Glow Path Pavers attractive textured surface is also highly resistant to deicing salt, chlorine and mild acids, and is unaffected by gasoline or oil or spills.

Advancements in technology provide an enriched surface with high-performance glow stones bringing brick paver aesthetics and glow stone performance to the next level with **Glow Path Pavers**.

Glow Path Pavers Dealer Locations



States with **Glow Path Pavers**Authorized Dealers

Glow Path Paver Cross Section


Proprietary Photoluminescent Aggregate

Face Mix -

Fine aggregates and dense concrete mix create a smooth, durable surface.

Base Mix -

Larger aggregates give the paver high compressive strength





Glow Path Paver Technology




Glow Path Pavers™ are a revolutionary new line of products that harnesses the sun's solar energy to create a subtle, ambient glow for 6 to 8 hours. Our patented process infuses nontoxic photoluminescent aggregates into the surface of our pavers creating a unique effect that is eco-friendly and long-lasting.

The **Glow Path Pavers™** warm subtle glow is the result of an amazing proprietary development process that has been tested for millions of charge-discharge cycles without failure.

Applications for our unique pavers are limited only by your imagination. They safely, securely and economically illuminate pedestrian walkways, public pathways, poolside recreation areas, driveways, or curbs. Unlike other illuminated paver options, Our Pavers work without wires, bulbs, or electricity, and require no maintenance other than conventional cleaning. Anything that can be done with paving stones can be done with **Glow Path Pavers™**.

Nighttime will never look the same!





Holland Stone (East) - 4x8

Paver Size 37/8" x 77/8"

(Nominal) (100mm x 200mm)

Thickness $2\frac{3}{4}$ " (70mm)

Pavers Per Sq. Ft. 4.7
Pavers Per Pallet 400

Coverage Per Pallet 88 sq. ft.

Available in 4 Colors:

Glacier Cliffstone Sandbar Midnight $W \times L \times D$

Nominal Size in inches


4 x 8 x 23/4

Available in 2 Textures:


Brushed Polished

Regional Availability:


Midwest Florida




Running Bond 100% Recs.



Stacked Bond 100% Recs.



Basket Weave 100% Recs.



Herringbone 100% Recs.



Discovery - Combo

77/8" x 77/8" 77/8" x 113/4" Paver Size 37/8" x 77/8" (200mm x 300) (200mm x 200mm) (Nominal) (100mm x 200mm)

Thickness 23/4" (70mm) 23/4" (70mm) 23/4" (70mm)

2.3 1.5 Pavers Per Sq. Ft. 4.7

Pavers Per Pallet 80 (of 240) 80 (of 240) 80 (of 240)

Coverage Per Pallet 99.6 sq. ft.

Available in 4 Colors:

WxLxD Glacier Nominal Size in inches Cliffstone Sandbar

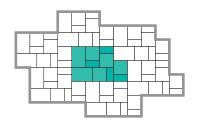
Midnight 8 x 12 x 23/4 8 x 8 x 23/4

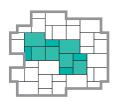
Available in 1 Texture:

Brushed 4 x 8 x 23/4 Polished

Regional Availability:

Midwest Florida











Slab - 24x24

Paver Size 23½" x 23½"

(Nominal) (600mm x 600mm)

Thickness $2\frac{3}{4}$ " (70mm)

Pavers Per Sq. Ft. 0.25

Pavers Per Pallet 16

Coverage Per Pallet 64 sq. ft.

Note: Special installation required for vehicular use. Please call for details.

Available in 1 Color:

Sandstone

 $W \times L \times D$

Nominal Size in inches

Available in 1 Texture:

Brushed

24 x 24 x 22³/₆₄

Regional Availability:

Midwest



Holland Stone (West) - 4x8

Paver Size 37/8" x 77/8"

(Nominal) (100mm x 200mm)

Thickness 223/64" (60mm)

Pavers Per Sq. Ft. 4.7
Pavers Per Pallet 480

Coverage Per Pallet 104 sq. ft.

Available in 4 Colors:

Glacier Cliffstone Sandbar

Midnight

 $W \times L \times D$

Nominal Size in inches


4 x 8 x 223/64

Available in 1 Texture:


Polished

Regional Availability:


West Coast Texas




Running Bond 100% Recs.



Stacked Bond 100% Recs.



Basket Weave 100% Recs.



Herringbone 100% Recs.



Abruzzo Smooth - 6x12

Paver Size 5% x 11%

(Nominal) (150mm x 300mm)

Thickness 22³/₄" (60mm) 3⁵/₃₂" (80mm)* 31⁵/₁₆"-15/16" (100mm)*

 Pavers Per Sq. Ft.
 2.0
 2.0
 2.0

 Pavers Per Pallet
 200
 160
 160

Coverage Per Pallet 100 sq. ft. 80 sq. ft. 80 sq. ft.

Note: Special installation required for vehicular use. Please call for details.

★ Special Order: requires a 1,400 sq. ft. minimum purchase.

Available in 1 Color:

Grindstone

 $W \times L \times D$

Nominal Size in inches


6 x 12 x 223/64

Available in 1 Texture:

Polished

Regional Availability:


West Coast Texas




Running Bond 100% Recs.



Stacked Bond 100% Recs.



Basket Weave 100% Recs.



Herringbone 100% Recs.



Valentia Smooth - 12x12

Paver Size $11\frac{3}{4}$ " x $11\frac{3}{4}$ "

(Nominal) (300mm x 300mm)

Thickness 223/64" (60mm) 35/32" (80mm)*

Pavers Per Sq. Ft. 1.0 1.0 Pavers Per Pallet 120 96

Coverage Per Pallet 120 sq. ft. 96 sq. ft.

Note: Special installation required for vehicular use. **Please call for details.**

★ Special Order: requires a 1,400 sq. ft. minimum purchase.

Available in 1 Color:

Iceberg

 $W \times L \times D$

Nominal Size in inches




12 x 12 x 223/64

Available in 1 Texture:


Polished

Regional Availability:

West Coast Texas



Running Bond 100% Recs.



Stacked Bond 100% Recs.



Florida Seastone

Paver Size

24" x 24"

18" x 18" (457mm x 457mm)

16" x 16" (406mm x 406mm)

(Nominal) Thickness

1" (25mm)

(609mm x 609mm)

1" (25mm)

1" (25mm)

Pavers Per Sq. Ft.

0.25

0.44

0.56

This product is made by Special Order only.

Note: Not suitable for vehicular use.

Available in 3 Colors:

Seastone Shells Green Glass Blue Glass WxLxD

24 x 24 x 1

Nominal Size in inches

Available in 1 Texture:

Polished




Regional Availability:


Florida

18 x 18 x 1

16 x 16 x 1



Running Bond 100% Recs.



Stacked Bond 100% Recs.



Florida Coping

Coping Size 113/4" x 231/2"

(Nominal) (300mm x 600mm)

Thickness 13/8" (35mm)

This product is made by Special Order only.

Note: Not suitable for vehicular use.

Available in 3 Colors:

Seastone Shells
Green Glass

Nominal Size in inches

WxLxD

Blue Glass

Available in 1 Texture: 113/4 x 231/2 x 13/8 Coping

Polished

Regional Availability:

Florida

Polymeric Sand

Bag Size 50 Pound Bags (Nominal)

Pallet 42" x 42" x 48" Weighing 2,860 Pounds

Bags per pallet 56

Coverage Per Bag 20 to 80 Sq. Ft. 1/8" to 1/2" between pavers

Available in 2 Colors:

Beige Gray

Regional Availability:

East/West/Midwest



Glow Path Steps

Step Size (Nominal)

20" x 48" x 6"

Pallet

48" x 36" x 28" Weighing 1,500 Pounds

Steps per pallet

3

Available in 1 Color:

Glacier

Regional Availability:

East/West/Midwest




Glow Path Steps ensure a secure entry to your home or business, providing peace of mind. These steps have a self-illuminating feature similar to our ambient glowing pavers, allowing for easy navigation up and down the stairs without relying on electricity. This added benefit boosts confidence for you and your visitors during nighttime use.

Glow Path Steps are the perfect solution for infrequently used areas or places where access to electricity is limited. These steps incorporate our patented Glow Stone aggregates, which emit a subtle glow to clearly mark each step in dark or hard-to-reach locations. Similar to our popular Glow Path PaversTM, these steps are infused with Glow Stone technology to provide reliable illumination and enhance nighttime navigation with ease.

Visit our website for more innovative products at:

GlowPathTechnology.com





COMING SOON!

Glow Path Retaining Wall System

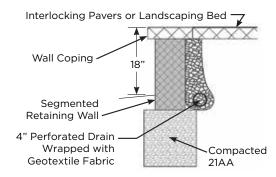
The **Glow Path Retaining Wall System** will take your vertical design to the limits of your imagination. You'll have a myriad of options for constructing a wall system that offers a simple, durable, and attractive design – enhanced with a subtle, ambient glow.

Use our **Glow Path Retaining Wall System** as an accent to your landscaping or, as a full wall that makes a statement. The patented wall unit design is ideal for many different applications: flowerbeds and garden walls, outdoor living spaces, fire features, grill islands and much more.

The subtle ambient glow of Glow Path Glow Stone aggregates will safely offer a mood-enhancing addition to your designs, without the need to work with electricity, bulbs, wires, or the constant maintenance required.

Use our system to provide a perimeter accent to walkways, driveways, patios. Public common areas, city centers, public parks and pathway can all benefit from the addition of **Glow Path Retaining Wall System**. They are especially valuable in enhancing safe passage for children, the elderly, and disabled after dark.

Retaining Wall Section



Every great landscape design needs a Glow Path Retaining Wall System to help define it.



Measuring protocol no.: 1

Product designation: MH-S-B50H

Article/sample no.: 1

Type of material:

Type of lighting source: D65
Illuminance on sample: E = 999 Ix
Filename: B50H.101

Measurement performance: B

Date: 2019-10-06

Remarks: D65 1000LX 10MIN 25°c 50%



Temperature: 25°c

Period of conditioning: Size of measuring field:

Start time: 15:18

Measurement according to DIN 67 510 Part 1

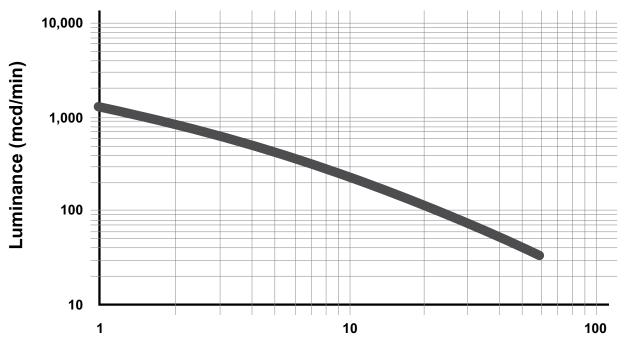
Luminance after 2 minutes: 847 mcd/min
Luminance after 10 minutes: 231.5 mcd/min
Luminance after 30 minutes: 75.1 mcd/min
Luminance after 60 minutes: 34.7 mcd/min

Luminance after 120 minutes: 16.5 mcd/min evaluated from readings >= 15 minutes

Luminance after 4714 minutes: .3 mcd/min evaluated from readings >= 15 minutes (Decay time)

Afterglowing characteristics: 847 / 231.5 / 34.7 4714 -G-G-

min	mcd/min										
0	2815	11	211.3	21	110.3	31	72.5	41	53.4	51	41.7
1	1270	12	194.3	22	105	32	70	42	51.96	52	40.79
2	847	13	179.7	23	100.1	33	67.85	43	50.59	53	39. 93
6	367.5	14	167.1	24	95.7	34	65.67	44	49.28	54	39.11
7	321.1	15	156	25	91.5	35	63.63	45	48.04	55	38.31
8	284.7	16	146.2	26	87.7	36	61.7	46	46.86	56	37.55
9	255.5	17	137.5	27	84.2	37	59.88	47	45.73	57	36.81
10	231.5	18	129.6	28	81	38	58.14	48	44.64	58	36.1
		19	122.5	29	77.9	39	56.49	49	43.62	59	35.41
		20	116 1	30	75 1	40	54 91	50	42 63	60	34 73



Decay time in minutes

Measuring device: Photometer 118247 Manufacturer: LMT Lichtmesstechnik GmbH Berlin Type: 8 520

Become a Glow Path Dealer



Glow Path Paver Display Rack

Ask your sales representative for a **Glow Path Pavers™** rack that glows in the dark



Order a **FREE Sample*** of our pavers today!

Call **833-456-7284**